## Leuze

## Technical data sheet Light curtain receiver Part no.: 50118795 CML730i-R20-630.A/L-M12



 Leuze electronic GmbH + Co. KG
 info@leuze.com • www.leuze.com
 changes

 The Sensor People
 In der Braike 1, D-73277 Owen/Germany
 Phone: +49 7021 573-0 • Fax: +49 7021 573-199
 eng • 2025-04-03

## **Technical data**

# Leuze

#### **Basic data** Series 730 **Operating principle** Throughbeam principle Device type Receiver Contains 2x BT-NC sliding block Application Detection of transparent objects Object measurement **Special version** Special version Crossed-beam scanning Diagonal-beam scanning Parallel-beam scanning **Optical data** Operating range 0.3 ... 9.5 m **Operating range** Guaranteed operating range Operating range, transparent media 0.3 ... 3.5 m **Operating range limit** 0.2 ... 12 m Operating range limit Typical operating range Measurement field length 630 mm Number of beams 32 Piece(s) Beam spacing 20 mm **Measurement data** Minimum object diameter 30 mm **Electrical data** Protective circuit Polarity reversal protection Short circuit protected Transient protection Performance data Supply voltage U<sub>B</sub> 18 ... 30 V, DC 0 ... 15 %, From U<sub>B</sub> **Residual ripple** 0 ... 165 mA, The specified values refer **Open-circuit current** to the entire package consisting of transmitter and receiver. Inputs/outputs selectable 100 mA Output current, max. Input resistance 6,000 Ω Number of inputs/outputs selectable 4 Piece(s) Туре Inputs/outputs selectable Voltage type, outputs DC Switching voltage, outputs Typ. U<sub>B</sub> / 0 V Voltage type, inputs DC Switching voltage, inputs high: ≥6V low: $\leq 4 \text{ V}$ Input/output 1 Activation/disable delay 0 ... 1 ms Time behavior Readiness delay 450 ms Cycle time 1 ms Response time per beam 10 µs Interface IO-Link Туре

	IO-Link	00110	
	COM mode	COM2	
	Min. cycle time	COM2 = 2.3 ms	
	Specification	V1.0.1	
		V1.1	
S	ervice interface		
T			
IJ	/pe	IO-Link	
	IO-Link		
	Function	Configuration via software	
		Service	
С	onnection		
N	umber of connections	2 Piece(s)	
P	ug outlet	Axial	
	Connection 1 Function	Configuration interferen	
	Function	Configuration interface	
		Signal IN	
		Signal OUT	
	Turne of commention	Voltage supply	
	Type of connection Thread size	Connector M12	
	Туре	Male	
	Material	Metal	
	No. of pins	8 -pin	
	Encoding	A-coded	
	Elicounig	A coucu	
	Connection 2		
	Function	Connection to transmitter	
	Type of connection	Connector	
	Thread size	M12	
	Туре	Female	
	Material	Metal	
	No. of pins	5 -pin	
	Encoding	A-coded	
Mechanical data			
D	esign	Cubic	
	imension (W x H x L)	29 mm x 35.4 mm x 715 mm	
	ousing material	Metal	
	etal housing	Aluminum	
	ens cover material	Plastic	
N	et weight	850 g	
H	ousing color	Silver	
ту	pe of fastening	Groove mounting	
		Via optional mounting device	
_			
0	peration and display		
Ту	vpe of display	LED	
		OLED display	
	umber of LEDs	2 Piece(s)	
Ту	pe of configuration	Software	
~		Teach-in	
Operational controls		Membrane keyboard	
Environmental data			
٨	mbient temperature, operation	-30 60 °C	
	mbient temperature, storage	-30 60 °C	
~			

## **Technical data**

#### Certifications

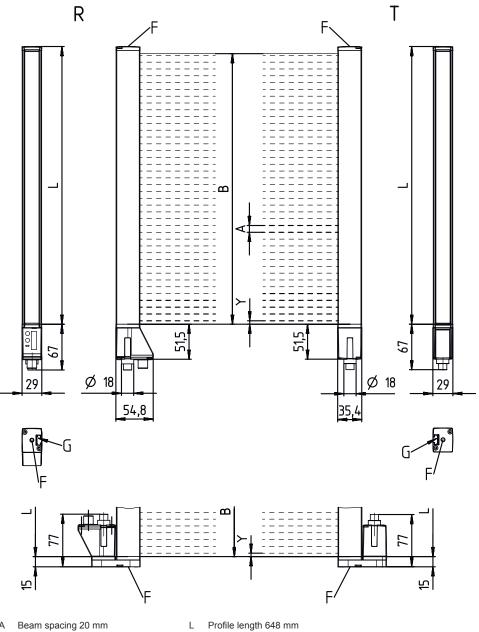
#### Classification

Customs tariff number	90314990
ECLASS 5.1.4	27270910
ECLASS 8.0	27270910
ECLASS 9.0	27270910
ECLASS 10.0	27270910
ECLASS 11.0	27270910
ECLASS 12.0	27270910
ECLASS 13.0	27270910
ECLASS 14.0	27270910
ECLASS 15.0	27270910
ETIM 5.0	EC002549
ETIM 6.0	EC002549
ETIM 7.0	EC002549
ETIM 8.0	EC002549
ETIM 9.0	EC002549
ETIM 10.0	EC002549



### **Dimensioned drawings**

All dimensions in millimeters



Beam spacing 20 mm А

- В Measurement field length 630 mm
- F M6 thread G Fastening groove

Transmitter Т R Receiver

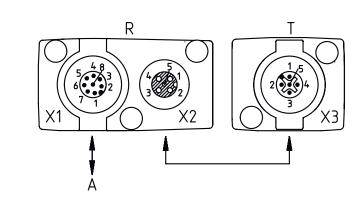
Υ 5 mm

We reserve the right to make technical Leuze electronic GmbH + Co. KG info@leuze.com • www.leuze.com changes The Sensor People In der Braike 1, D-73277 Owen/Germany Phone: +49 7021 573-0 • Fax: +49 7021 573-199 eng • 2025-04-03



### **Dimensioned drawings**





A PWR / SW IN / OUT

## **Electrical connection**

**Connection 1** 

Function	Configuration interface
	Signal IN
	Signal OUT
	Voltage supply
Type of connection	Connector
Thread size	M12
Туре	Male
Material	Metal
No. of pins	8 -pin
Encoding	A-coded

#### Pin Pin assignment

1       V+         2       IO1         3       GND         4       IO-Link         5       IO2         6       IO3         7       IO4		
3         GND           4         IO-Link           5         IO2           6         IO3	1	V+
4         IO-Link           5         IO2           6         IO3	2	IO1
5 IO2 6 IO3	3	GND
6 IO3	4	IO-Link
	5	IO2
7 104	6	IO3
1 104	7	IO4
8 GND	8	GND

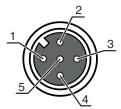


#### **Connection 2**

Function	Connection to transmitter
Type of connection	Connector
Thread size	M12
Туре	Female
Material	Metal
No. of pins	5 -pin
Encoding	A-coded

#### Pin Pin assignment

1	FE/SHIELD
2	V+
3	GND
4	RS 485 Tx+
5	RS 485 Tx-



### **Operation and display**

LED	Display	Meaning
1	Green, continuous light	Operational readiness
	Green, flashing	Teach / error
2	Yellow, continuous light	Light path free, with function reserve
	Yellow, flashing	No function reserve
	Off	Object detected

#### Suitable transmitters

 Part no.	Designation	Article	Description
50118632	CML730i-T20-630.A- M12	Light curtain transmitter	Operating range: 0.3 9.5 m Connection: Connector, M12, Axial, 5 -pin

#### Part number code

Part designation: CML7XXi-YZZ-AAAA.BCCCDDD-EEEFFF

CML	Operating principle Measuring light curtain	
7XXi	Series           720i: 720i series           730i: 730i series	
Y	Device type T: transmitter R: receiver	
ZZ	Beam spacing 05: 5 mm 10: 10 mm 20: 20 mm 40: 40 mm	
AAAA	Measurement field length [mm], dependent on beam spacing	
В	Equipment A: Axial connector outlet R: Rear connector outlet	
CCC	Interface L: IO-Link /CN: CANopen /PB: PROFIBUS /PN: PROFINET /CV: Analog current and voltage output /D3: RS 485 Modbus	
DDD	Special equipment -PS: Power Setting	
EEE	Electrical connection M12: M12 connector	
FFF	-EX: Explosion protection	
Note		
A list with all available device types can be found on the Leuze website at www.leuze.com.		


Leuze

#### Notes

#### Observe intended use!

✤ This product is not a safety sensor and is not intended as personnel protection.

 $\ensuremath{^{\ensuremath{\Downarrow}}}$  Only use the product in accordance with its intended use.



ł,	For UL applications, use is only permitted in Class 2 circuits in accordance with the NEC (National Electric Code).
м	

These proximity switches shall be used with UL Listed Cable assemblies rated 30V, 0.5A min, in the field installation, or equivalent (categories: CYJV/ CYJV7 or PVVA/PVVA7)

#### Accessories

#### Connection technology - Connection unit

	Part no.	Designation	Article	Description
C. LEATING	50144900	MD 798i-11-82/L5- 2222	IO-Link master	Type: IO-Link master Current consumption, max.: 11,000 mA Switching outputs for each sensor connection: 1 Piece(s) Switching output: Transistor, PNP Interface: IO-Link, Automatic protocol detection, EtherNet IP, Modbus TCP, PROFINET Connections: 12 Piece(s) Sensor connections: 8 Piece(s) Connections for voltage supply: 2 Piece(s) Interface connections: 2 Piece(s) Degree of protection: IP 67, IP 65, IP 69K

#### Connection technology - Connection cables

	Part no.	Designation	Article	Description
	50135128	KD S-M12-8A-P1-050	Connection cable	Connection 1: Connector, M12, Axial, Female, A-coded, 8 -pin Connector, LED: No Connection 2: Open end
ele D				Shielded: Yes Cable length: 5.000 mm Sheathing material: PUR

#### Connection technology - Interconnection cables

	Part no.	Designation	Article	Description
	50129781	KDS DN-M12-5A- M12-5A-P3-050	Interconnection cable	Suitable for interface: DeviceNet, CANopen Connection 1: Connector, M12, Axial, Female, A-coded, 5 -pin Connection 2: Connector, M12, Axial, Male, A-coded, 5 -pin Shielded: Yes Cable length: 5,000 mm Sheathing material: PUR

Leuze

#### Accessories



## Mounting technology - Mounting brackets

	Part no.	Designation	Article	Description
	50142900	BT 700M.5-2SET	Mounting device set	Design of mounting device: Bracket mounting Fastening, at system: Through-hole mounting, T slotted hole Mounting bracket, at device: Screw type, Sliding block Type of mounting device: Rigid Material: Steel
P.G.	429393	BT-2HF	Mounting bracket set	Fastening, at system: Through-hole mounting Mounting bracket, at device: Clampable Type of mounting device: Turning, 360° Material: Metal, Plastic

## Configuration devices

 Part no.	Designation	Article	Description
50121098	SET MD12-US2-IL1.1 + Zub.	Diagnostics set	Interface: USB Connections: 2 Piece(s) Degree of protection: IP 20

#### Services

	Part no.	Designation	Article	Description
ц.	S981001	CS10-S-110	Start-up support	Details: Performed at location of customer's choosing, duration: max. 10 hours. Conditions: Devices and connection cables are already mounted, price not including travel costs and, if applicable, accommodation expenses.
	S981005	CS10-T-110	Product training	Details: Location and content to be agreed upon, duration: max. 10 hours. Conditions: Price not including travel costs and, if applicable, accommodation expenses.

