


## Technical data sheet Light curtain receiver Part no.: 50123372 CML730i-R05-1600.R/D3-M12



 Leuze electronic GmbH + Co. KG
 info@leuze.com • www.leuze.com
 changes

 The Sensor People
 In der Braike 1, D-73277 Owen/Germany
 Phone: +49 7021 573-0 • Fax: +49 7021 573-199
 eng • 2025-04-04

### **Technical data**

# Leuze

#### Basic data

Basic data	
Series	730
Operating principle	Throughbeam principle
Device type	Receiver
Contains	Accessories for the use of the BT-2R1
Application	Detection of transparent objects
	Object measurement
Special version	
Special version	Crossed-beam scanning
	Diagonal-beam scanning
	Parallel-beam scanning
Optical data	
Operating range	0.1 4.5 m
Operating range	Guaranteed operating range
Operating range, transparent media	0.1 1.75 m
Operating range limit	0.1 6 m
Operating range limit	Typical operating range
Measurement field length	1,600 mm
Number of beams	320 Piece(s)
Beam spacing	5 mm
Measurement data	
Minimum object diameter	10 mm
Electrical data	
Protective circuit	Polarity reversal protection
	Short circuit protected
	Transient protection
	·
Performance data	
Supply voltage U <sub>B</sub>	18 30 V, DC
Residual ripple	0 15 %, From U <sub>B</sub>
Open-circuit current	0 350 mA, The specified values refer to the entire package consisting of trans mitter and receiver.
Inputs/outputs selectable	
Number of inputs/outputs selectable	2 Piece(s)
Туре	Inputs/outputs selectable
Voltage type, outputs	DC
Switching voltage, outputs	Typ. U <sub>B</sub> / 0 V
Switching voltage, inputs	high: ≥6V
	low: $\leq 4 \text{ V}$
Input/output 1	
Time behavior	
Cycle time	3.35 ms
Response time per beam	10 µs
Interface	
Interface	DC 495 Madhua
	RS 485 Modbus
Туре	
Type RS 485	
Туре	Process
Type RS 485	

	IO-Link	
	Function	Configuration via software
		Service
С	onnection	
N	umber of connections	2 Piece(s)
P	ug outlet	Rear side
	Connection 1	
	Function	Configuration interface
		Connection to transmitter Signal IN
		Signal OUT
		Voltage supply
	Type of connection	Connector
	Thread size	M12
	Туре	Male
	Material	Metal
	No. of pins	8 -pin
	Encoding	A-coded
	Connection 2	
	Function	BUS IN
	Turne of commention	BUS OUT
	Type of connection Thread size	Connector M12
	Туре	Female
	Material	Metal
	No. of pins	5 -pin
	Encoding	B-coded
Μ	echanical data	
-	echanical data esign	Cubic
Di Di	esign imension (W x H x L)	29 mm x 35.4 mm x 1,623 mm
Di Di Hi	esign imension (W x H x L) ousing material	29 mm x 35.4 mm x 1,623 mm Metal
Di Di Hi	esign imension (W x H x L) ousing material etal housing	29 mm x 35.4 mm x 1,623 mm Metal Aluminum
Di Di Hi M	esign imension (W x H x L) ousing material etal housing ens cover material	29 mm x 35.4 mm x 1,623 mm Metal Aluminum Plastic
Di Di Hi M	esign imension (W x H x L) ousing material etal housing ens cover material et weight	29 mm x 35.4 mm x 1,623 mm Metal Aluminum Plastic 1,800 g
Di Di Hi M Le	esign imension (W x H x L) ousing material etal housing ens cover material et weight ousing color	29 mm x 35.4 mm x 1,623 mm Metal Aluminum Plastic 1,800 g Silver
Di Di Hi M Le	esign imension (W x H x L) ousing material etal housing ens cover material et weight	29 mm x 35.4 mm x 1,623 mm Metal Aluminum Plastic 1,800 g Silver Groove mounting
Di Di Hi M Le	esign imension (W x H x L) ousing material etal housing ens cover material et weight ousing color	29 mm x 35.4 mm x 1,623 mm Metal Aluminum Plastic 1,800 g Silver
Di Di Hi M Le Ni Hi T	esign imension (W x H x L) ousing material etal housing ens cover material et weight ousing color	29 mm x 35.4 mm x 1,623 mm Metal Aluminum Plastic 1,800 g Silver Groove mounting
Di Di Hi M Li Ni Hi Ty	esign imension (W x H x L) ousing material etal housing ens cover material et weight ousing color ype of fastening	29 mm x 35.4 mm x 1,623 mm Metal Aluminum Plastic 1,800 g Silver Groove mounting
Di Di Hi M Li Ni Hi Ty	esign imension (W x H x L) ousing material etal housing ens cover material et weight ousing color <i>y</i> pe of fastening peration and display	29 mm x 35.4 mm x 1,623 mm Metal Aluminum Plastic 1,800 g Silver Groove mounting Via optional mounting device
	esign imension (W x H x L) ousing material etal housing ens cover material et weight ousing color /pe of fastening peration and display /pe of display umber of LEDs	29 mm x 35.4 mm x 1,623 mm Metal Aluminum Plastic 1,800 g Silver Groove mounting Via optional mounting device
	esign imension (W x H x L) ousing material etal housing ens cover material et weight ousing color rpe of fastening peration and display rpe of display	29 mm x 35.4 mm x 1,623 mm Metal Aluminum Plastic 1,800 g Silver Groove mounting Via optional mounting device LED OLED display 2 Piece(s) Software
	esign imension (W x H x L) ousing material etal housing ens cover material et weight ousing color ype of fastening peration and display ype of display umber of LEDs ype of configuration	29 mm x 35.4 mm x 1,623 mm Metal Aluminum Plastic 1,800 g Silver Groove mounting Via optional mounting device LED OLED display 2 Piece(s) Software Teach-in
	esign imension (W x H x L) ousing material etal housing ens cover material et weight ousing color /pe of fastening peration and display /pe of display umber of LEDs	29 mm x 35.4 mm x 1,623 mm Metal Aluminum Plastic 1,800 g Silver Groove mounting Via optional mounting device LED OLED display 2 Piece(s) Software
	esign imension (W x H x L) ousing material etal housing ens cover material et weight ousing color ype of fastening peration and display ype of display umber of LEDs ype of configuration	29 mm x 35.4 mm x 1,623 mm Metal Aluminum Plastic 1,800 g Silver Groove mounting Via optional mounting device LED OLED display 2 Piece(s) Software Teach-in
	esign imension (W x H x L) ousing material etal housing ens cover material et weight ousing color ype of fastening peration and display ype of display umber of LEDs ype of configuration perational controls	29 mm x 35.4 mm x 1,623 mm Metal Aluminum Plastic 1,800 g Silver Groove mounting Via optional mounting device LED OLED display 2 Piece(s) Software Teach-in
	esign imension (W x H x L) ousing material etal housing ens cover material et weight ousing color <i>ype of fastening</i> peration and display <i>ype of display</i> umber of LEDs <i>ype of configuration</i> perational controls	29 mm x 35.4 mm x 1,623 mm Metal Aluminum Plastic 1,800 g Silver Groove mounting Via optional mounting device LED OLED display 2 Piece(s) Software Teach-in Membrane keyboard
	esign imension (W x H x L) ousing material etal housing ens cover material et weight ousing color ype of fastening peration and display ype of display umber of LEDs ype of configuration perational controls nvironmental data mbient temperature, operation	29 mm x 35.4 mm x 1,623 mm Metal Aluminum Plastic 1,800 g Silver Groove mounting Via optional mounting device LED OLED display 2 Piece(s) Software Teach-in Membrane keyboard
	esign imension (W x H x L) ousing material etal housing ens cover material et weight ousing color ype of fastening peration and display ype of display umber of LEDs ype of configuration perational controls nvironmental data mbient temperature, operation mbient temperature, storage ertifications	29 mm x 35.4 mm x 1,623 mm Metal Aluminum Plastic 1,800 g Silver Groove mounting Via optional mounting device LED OLED display 2 Piece(s) Software Teach-in Membrane keyboard
	esign imension (W x H x L) ousing material etal housing ens cover material et weight ousing color ype of fastening peration and display ype of display umber of LEDs ype of configuration perational controls nvironmental data mbient temperature, operation mbient temperature, storage	29 mm x 35.4 mm x 1,623 mm Metal Aluminum Plastic 1,800 g Silver Groove mounting Via optional mounting device LED OLED display 2 Piece(s) Software Teach-in Membrane keyboard
	esign imension (W x H x L) ousing material etal housing ens cover material et weight ousing color ype of fastening peration and display ype of display umber of LEDs ype of configuration perational controls nvironmental data mbient temperature, operation mbient temperature, storage ertifications egree of protection	29 mm x 35.4 mm x 1,623 mm Metal Aluminum Plastic 1,800 g Silver Groove mounting Via optional mounting device LED OLED display 2 Piece(s) Software Teach-in Membrane keyboard -30 60 °C -40 70 °C
	esign imension (W x H x L) ousing material etal housing ens cover material et weight ousing color ype of fastening peration and display ype of display umber of LEDs ype of configuration perational controls nvironmental data mbient temperature, operation mbient temperature, storage ertifications egree of protection rotection class	29 mm x 35.4 mm x 1,623 mm Metal Aluminum Plastic 1,800 g Silver Groove mounting Via optional mounting device LED OLED display 2 Piece(s) Software Teach-in Membrane keyboard -30 60 °C -40 70 °C

### **Technical data**

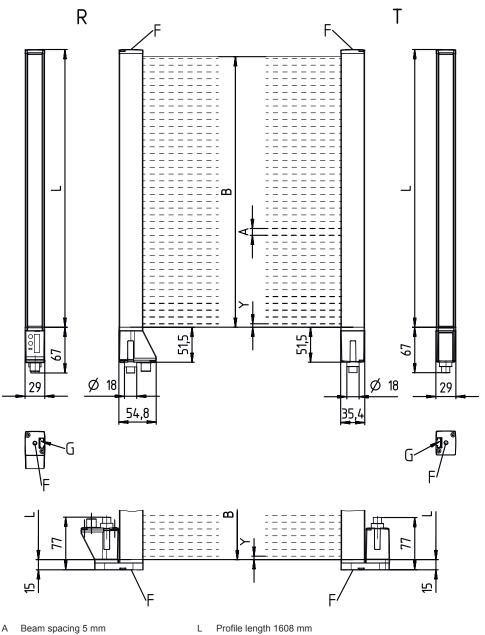
Customs tariff number	90314990
ECLASS 5.1.4	27270910
ECLASS 8.0	27270910
ECLASS 9.0	27270910
ECLASS 10.0	27270910
ECLASS 11.0	27270910
ECLASS 12.0	27270910
ECLASS 13.0	27270910
ECLASS 14.0	27270910
ECLASS 15.0	27270910
ETIM 5.0	EC002549
ETIM 6.0	EC002549
ETIM 7.0	EC002549
ETIM 8.0	EC002549
ETIM 9.0	EC002549
ETIM 10.0	EC002549

## Leuze electronic GmbH + Co. KG info@leuze.com • www.leuze.com We reserve the right to make technical changes The Sensor People In der Braike 1, D-73277 Owen/Germany Phone: +49 7021 573-0 • Fax: +49 7021 573-199 eng • 2025-04-04

# Leuze

#### **Dimensioned drawings**

All dimensions in millimeters



Beam spacing 5 mm А

Fastening groove

- В Measurement field length 1600 mm
- F M6 thread

G

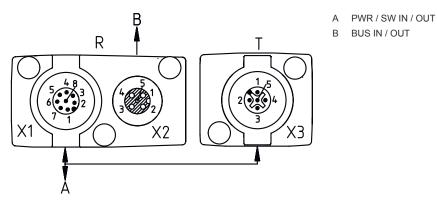
- Т R Receiver
  - 2.5 mm Υ

Transmitter

## Leuze

#### **Dimensioned drawings**





## **Electrical connection**

**Connection 1** 

Function	Configuration interface
	Connection to transmitter
	Signal IN
	Signal OUT
	Voltage supply
Type of connection	Connector
Thread size	M12
Туре	Male
Material	Metal
No. of pins	8 -pin
Encoding	A-coded

#### Pin Pin assignment

1	V+		
2	I/O 1		
3	GND		
4	IO-Link		
5	I/O 2		
6	RS 485 Tx+		
7	RS 485 Tx+		
8	FE/SHIELD		



Function	BUS IN
	BUS OUT
Type of connection	Connector
Thread size	M12
Туре	Female
Material	Metal
No. of pins	5 -pin
Encoding	B-coded



### **Electrical connection**

#### Pin Pin assignment V+ 1 2 Tx-3 PB GND 4 Tx+ 5 FE/SHIELD



LED	Display	Meaning
1	Green, continuous light	Operational readiness
	Green, flashing	Teach / error
2	Yellow, continuous light	Light path free, with function reserve
	Yellow, flashing	No function reserve
	Off	Object detected

#### Suitable transmitters

 Part no.	Designation	Article	Description
50118931	CML730i-T05- 1600.R-M12	Light curtain transmitter	Operating range: 0.1 4 m Connection: Connector, M12, Rear side, 5 -pin

#### Part number code

Part designation: CML7XXi-YZZ-AAAA.BCCCDDD-EEEFFF

CML	Operating principle Measuring light curtain
7XXi	Series           720i: 720i series           730i: 730i series
Y	Device type T: transmitter R: receiver
22	Beam spacing 05: 5 mm 10: 10 mm 20: 20 mm 40: 40 mm
AAAA	Measurement field length [mm], dependent on beam spacing
В	Equipment A: Axial connector outlet R: Rear connector outlet
ccc	Interface L: IO-Link /CN: CANopen /PB: PROFIBUS /PN: PROFINET /CV: Analog current and voltage output /D3: RS 485 Modbus



#### Part number code



DDD	Special equipment -PS: Power Setting	
EEE	Electrical connection M12: M12 connector	
FFF -EX: Explosion protection		
	Note	
A	∜ A list with all available device types can be found on the Leuze website at www.leuze.com.	

#### Notes

Observe intended use!
this product is not a safety sensor and is not intended as personnel protection.         the product may only be put into operation by competent persons.         the product in accordance with its intended use.



#### For UL applications:

 For UL applications, use is only permitted in Class 2 circuits in accordance with the NEC (National Electric Code).
 These proximity switches shall be used with UL Listed Cable assemblies rated 30V, 0.5A min, in the field installation, or equivalent (categories: CYJV/ CYJV7 or PVVA/PVVA7)

#### Accessories

#### Connection technology - Connection cables

 Part no.	Designation	Article	Description
50132079	KD U-M12-5A-V1- 050	Connection cable	Connection 1: Connector, M12, Axial, Female, A-coded, 5 -pin Connector, LED: No Connection 2: Open end Shielded: No Cable length: 5.000 mm Sheathing material: PVC

#### Connection technology - Y distribution cables

	Part no.	Designation	Article	Description
	50118183	K-Y1 M12A-5m- M12A-S-PUR	Interconnection cable	Connection 1: Connector, M12, Axial, Female, A-coded, 5 -pin Connection 2: Connector, M12, Axial, Male, A-coded, 5 -pin Connection 3: Connector, M12, Axial, Female, A-coded, 8 -pin Shielded: Yes Cable length fork 1: 5,000 mm Cable length fork 2: 150 mm Sheathing material: PUR

# Leuze

## Mounting technology - Mounting brackets

 Part no.	Designation	Article	Description
50142900	BT 700M.5-2SET	Mounting device set	Design of mounting device: Bracket mounting Fastening, at system: Through-hole mounting, T slotted hole Mounting bracket, at device: Screw type, Sliding block Type of mounting device: Rigid Material: Steel

#### Mounting technology - Swivel mounts

	Part no.	Designation	Article	Description
RR.	429029	BT-2RG	Mounting bracket set	Fastening, at system: Through-hole mounting Mounting bracket, at device: Clampable Type of mounting device: Turning, 360° Material: Metal, Plastic

#### Services

**Accessories** 

	Part no.	Designation	Article	Description
с. С	S981001	CS10-S-110	Start-up support	Details: Performed at location of customer's choosing, duration: max. 10 hours. Conditions: Devices and connection cables are already mounted, price not including travel costs and, if applicable, accommodation expenses.
	S981005	CS10-T-110	Product training	Details: Location and content to be agreed upon, duration: max. 10 hours. Conditions: Price not including travel costs and, if applicable, accommodation expenses.

Note

to A list with all available accessories can be found on the Leuze website in the Download tab of the article detailed page.