


Technical data sheet Safety light curtain receiver

Part no.: 68007415 MLC510R40-1500/A



 Leuze electronic GmbH + Co. KG
 info@leuze.com • www.leuze.com
 changes

 The Sensor People
 In der Braike 1, D-73277 Owen/Germany
 Phone: +49 7021 573-0 • Fax: +49 7021 573-199
 eng • 2025-02-17

Technical data

Basic data

Series	MLC 500
Device type	Receiver
Contains	2x BT-NC sliding block
Application	Access guarding
	Danger zone guarding
	Hand protection

Characteristic parameters

Туре	4, IEC/EN 61496
SIL	3, IEC 61508
SILCL	3, IEC/EN 62061
Performance Level (PL)	e, EN ISO 13849-1
PFH _D	7.73E-09 per hour
Mission time T _M	20 years, EN ISO 13849-1
Category	4, EN ISO 13849

Protective field data

Resolution Protective field height

Optical data Synchronization

Electrical data

Protective circuit	Overvoltage protection
	Short circuit protected

40 mm

1,500 mm

26.5 ... 31.6 V

150 mA

14 ms

100 ms

Optical between transmitter and receiver

Performance data Supply voltage U_B Current consumption from AS-i circuit

Time behavior

Response time Restart delay time

Interface

Туре

AS-Interface Safety at Work

AS-i	
Function	Process
AS-i profile	S-0.B.F
Slave address	131 programmable, default=0
Cycle time acc. to AS-i specifica- tions	Max. 5 ms ms

Connection

1 Piece(s)
Machine interface
Connector
M12
Metal
5 -pin

Cable properties Permissible conductor cross 0.25 mm² section, type. Length of connection cable, max. 100 m

Leuze

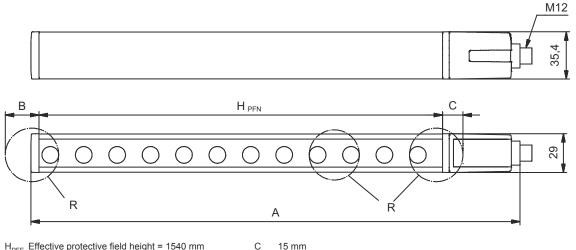
Length of connection cable, max.	100 m
Permissible cable resistance to load, max.	200 Ω
Mechanical data	
Dimension (W x H x L)	29 mm x 1,566 mm x 35.4 mm
Housing material	Metal
Metal housing	Aluminum
Lens cover material	Plastic / PMMA
Material of end caps	Diecast zinc
Net weight	1,650 g
Housing color	Yellow, RAL 1021
Type of fastening	Groove mounting
	Mounting brackets
	Mounting on Device Column
	Swivel mount
Operation and display	
Type of display	LED
Number of LEDs	2 Piece(s)
Environmental data	
Ambient temperature, operation	0 55 °C
Ambient temperature, storage	-30 70 °C
Relative humidity (non-condensing)	0 95 %
Certifications	
Degree of protection	IP 65
Protection class	III
Approvals	c TÜV NRTL US
	c UL US
	TÜV Süd
Vibration resistance	50 m/s²
Shock resistance	100 m/s²
US patents	US 6,418,546 B
Classification	
Customs tariff number	85365019
ECLASS 5.1.4	27272704
ECLASS 8.0	27272704
ECLASS 9.0	27272704
ECLASS 10.0	27272704
ECLASS 11.0	27272704
ECLASS 12.0	27272704
ECLASS 13.0	27272704
ECLASS 14.0	27272704
ECLASS 15.0	27272704
ETIM 5.0	EC002549
ETIM 6.0	EC002549
ETIM 6.0 ETIM 7.0	EC002549
ETIM 6.0 ETIM 7.0 ETIM 8.0	EC002549 EC002549
ETIM 6.0 ETIM 7.0	EC002549

Dimensioned drawings

Leuze

All dimensions in millimeters

Calculation of the effective protective field height $H_{PFE} = H_{PFN} + B + C$



 H_{PFE} Effective protective field height = 1540 mm

15 mm

H_{PFN} Nominal protective field height = 1500 mm

А Total height = 1566 mm

В 25 mm R

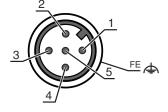
Effective protective field height $H_{\rm PFE}$ goes beyond the dimensions of the optics area to the outer borders of the circles labeled with R.

Electrical connection

Connection 1

Function	Machine interface
Type of connection	Connector
Thread size	M12
Туре	Male
Material	Metal
No. of pins	5 -pin
Encoding	A-coded

Pin Pin assignment 1 AS-i+ 2 n.c. AS-i-3 4 n.c. 5 n.c.



Operation and display

LED	Display	Meaning
1	Off	Device switched off
	Red, continuous light	Protective field interrupted
	Red, flashing, 1 Hz	External error
	Red, flashing, 10 Hz	Internal error
	Green, flashing, 1 Hz	Protective field free, weak signal
	Green, continuous light	Protective field free
2	Off	No voltage
	On	OSSD off, transmission channel C2
	Green, continuous light	AS-i slave communicating with AS-i master
	Red, continuous light	AS-i slave not communicating with AS-i master

Operation and display

LED	Display	Meaning
2	Yellow, flashing	AS-i slave has invalid address 0
Red, flashin	Red, flashing	AS-i slave device error or AS-i connection defective
	Red/green, flashing alternately	Periphery error

Suitable transmitters

Part no.	Designation	Article	Description
68006415	MLC500T40-1500/A	Safety light curtain transmitter	Resolution: 40 mm Protective field height: 1,500 mm Operating range: 0 20 m Interface: AS-Interface Safety at Work Connection: Connector, M12, Metal, 5 -pin

Part number code

x Series 3: MLC 300 3: MLC 500 Function classes 00: transmitter 10: basis receiver - automatic restart 11: basic receiver - automatic restart 11: basic receiver - automatic restart (ADA) 02: standard receiver - automatic restart 11: basic receiver - automatic restart (ADA) 03: Standard receiver - EdMRHSS selectable 30: Extended receiver - EdMRHSS selectable 30: Extended receiver - EdMRHSS selectable 30: Extended receiver - EdMRHSS selectable 30: Standard	MLC	Safety light curtain
Image: Second	x	3: MLC 300
T: transmitter R: receiver a Resolution 14: 14 mm 20: 20 mm 30: 30 mm 40: 40 mm 90: 90 mm hhhh Protective field height 150 3000: from 150 mm to 3000 mm e Host/Guest (optional) H: Host MG: Middle Guest G: Guest i Interface (optional) /A: AS-i ooo Option N': high Vibration-proof EX2: explosion protection (zones 2 + 22) SPG: Smart Process Gating	уу	00: transmitter 01: transmitter (AIDA) 02: transmitter with test input 10: basic receiver - automatic restart 11: basic receiver - automatic restart (AIDA) 20: standard receiver - EDM/RES selectable 30: Extended receiver blanking/muting or gating
14: 14 mm 20: 20 mm 20: 20 mm 30: 30 mm 30: 30 mm 40: 40 mm 90: 90 mm 90: 90 mm hhhh Protective field height 150 3000: from 150 mm to 3000 mm 150 3000: from 150 mm to 3000 mm e Host/Guest (optional) H: Host MG: Middle Guest G: Guest G: Guest i Interface (optional) /A: AS-i ////////////////////////////////////	z	T: transmitter
150 3000: from 150 mm to 3000 mm e Host/Guest (optional) H: Host MG: Middle Guest G: Guest i Interface (optional) /A: AS-i ooo Option NY: high Vibration-proof EX2: explosion protection (zones 2 + 22) SPG: Smart Process Gating	а	14: 14 mm 20: 20 mm 30: 30 mm 40: 40 mm
H: Host MG: Middle Guest G: Guest G: Guest i Interface (optional) /A: AS-i ////////////////////////////////////	hhhh	
A: AS-i Option N: high Vibration-proof EX2: explosion protection (zones 2 + 22) SPG: Smart Process Gating	e	H: Host MG: Middle Guest
/V: high Vibration-proof EX2: explosion protection (zones 2 + 22) SPG: Smart Process Gating	i	
	000	/V: high Vibration-proof EX2: explosion protection (zones 2 + 22) SPG: Smart Process Gating



A list with all available device types can be found on the Leuze website at www.leuze.com.

Leuze

Notes





Observe intended use!

 $\ensuremath{^{\textcircled{\tiny b}}}$ The product may only be put into operation by competent persons.

b Only use the product in accordance with its intended use.

Accessories

Ţ

Mounting technology - Swivel mounts

	Part no.	Designation	Article	Description
Ra	429393	BT-2HF	Mounting bracket set	Fastening, at system: Through-hole mounting Mounting bracket, at device: Clampable Type of mounting device: Turning, 360° Material: Metal, Plastic

Services

	Part no.	Designation	Article	Description
()	S981050	CS40-I-140	Safety inspection	Details: Checking of a safety light barrier application in accordance with current standards and guidelines. Inclusion of the device and machine data in a database, production of a test log per application. Conditions: It must be possible to stop the machine, support provided by customer's employees and access to the machine for Leuze employees must be ensured.
с. С	S981046	CS40-S-140	Start-up support	Details: For safety devices including stopping time measurement and initial inspection. Conditions: Devices and connection cables are already mounted, price not including travel costs and, if applicable, accommodation expenses.

	Note
A	No A list with all available accessories can be found on the Leuze website in the Download tab of the article detailed page.