

## **Technical data sheet** Light curtain receiver Part no.: 50119223 CML730i-R05-1120.R/CV-M12



Leuze electronic GmbH + Co. KG 
 The Sensor People
 In der Braike 1, D-73277 Owen/Germany
 Phone: +49 7021 573-0 • Fax: +49 7021 573-199
 eng • 2025-04-03

info@leuze.com • www.leuze.com changes

We reserve the right to make technical

### **Technical data**

# Leuze

#### Basic data

nbeam principle er pries for the use of the BT-2R1	
pries for the use of the BT-2R1	
Detection of transparent objects	
neasurement	
d-beam scanning	
al-beam scanning	
-beam scanning	
.5 m	
teed operating range	
.75 m	
.75 m m	
m	
m operating range	
6 I m	

10 mm

Polarity reversal protection Short circuit protected

Minimum object diameter

#### **Electrical data**

Protective	circuit	

	enert en eart protoctoù	
	Transient protection	
Performance data		
Supply voltage U <sub>B</sub>	18 30 V, DC	
Residual ripple	0 15 %, From U <sub>B</sub>	
Open-circuit current	0 270 mA, The specified values refer to the entire package consisting of trans- mitter and receiver.	
Outputs		
Number of analog outputs	2 Piece(s)	
Analog outputs		
Туре	Analog output	
Current	0 24 mA	
Voltage	0 11 V	
Analog output 1		
Туре	Voltage	

Current

Analog output 2 Туре

Inputs/outputs selectable	
Output current, max.	100 mA
Input resistance	6,000 Ω
Number of inputs/outputs selectabl	e 2 Piece(s)
Туре	Inputs/outputs selectable
Voltage type, outputs	DC
Switching voltage, outputs	Typ. U <sub>B</sub> / 0 V
Voltage type, inputs	DC
Switching voltage, inputs	high: ≥6V
omoning tonago, inputo	low: $\leq 4 \text{ V}$
Innut/output 1	
Input/output 1 Activation/disable delay	1 ms
Гime behavior	
Readiness delay	450 ms
Cycle time	2.39 ms
Response time per beam	10 µs
Service interface	
Гуре	IO-Link
IO-Link	
Function	Configuration via software
	Service
Connection	
Number of connections	2 Piece(s)
Plug outlet	Rear side
Connection 1	
Function	Configuration interface
	Signal IN
	Signal OUT
	Voltage supply
Type of connection	Connector
Thread size	M12
	Male
Type Material	Metal
No. of pins Encoding	8 -pin A-coded
Connection 2	Occurrentian to transmitten
Function	Connection to transmitter
Type of connection	Connector
Thread size	M12
Туре	Female
Material	Metal
No. of pins Encoding	5 -pin A-coded
-	1 00000
Mechanical data	
Design	Cubic
Dimension (W x H x L)	29 mm x 35.4 mm x 1,143 mm
Housing material	Metal
Metal housing	Aluminum
Lens cover material	Plastic
Net weight	1,350 g
Housing color	Silver
Type of factoning	Croove mounting

Groove mounting Via optional mounting device

We reserve the right to make technical info@leuze.com • www.leuze.com changes 
 The Sensor People
 In der Braike 1, D-73277 Owen/Germany
 Phone: +49 7021 573-0 • Fax: +49 7021 573-199
 eng • 2025-04-03

Type of fastening

### **Technical data**

## Leuze

#### **Operation and display**

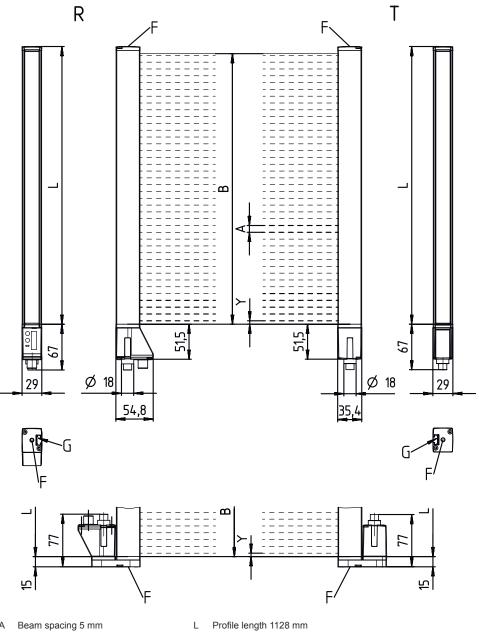
- Pro 1997 - 199		
Type of display	LED	
	OLED display	
Number of LEDs	2 Piece(s)	
Type of configuration	Software	
	Teach-in	
Operational controls	Membrane keyboard	
Environmental data		
Ambient temperature, operation	-30 60 °C	
Ambient temperature, storage	-40 70 °C	
Certifications		
Degree of protection	IP 65	
Protection class	III	
Approvals	c UL US	
Standards applied	IEC 60947-5-2	

CI	assi	ifica	tior	1
----	------	-------	------	---

Customs tariff number	90314990
ECLASS 5.1.4	27270910
ECLASS 8.0	27270910
ECLASS 9.0	27270910
ECLASS 10.0	27270910
ECLASS 11.0	27270910
ECLASS 12.0	27270910
ECLASS 13.0	27270910
ECLASS 14.0	27270910
ECLASS 15.0	27270910
ETIM 5.0	EC002549
ETIM 6.0	EC002549
ETIM 7.0	EC002549
ETIM 8.0	EC002549
ETIM 9.0	EC002549
ETIM 10.0	EC002549

### **Dimensioned drawings**

All dimensions in millimeters



- Beam spacing 5 mm А
- В Measurement field length 1120 mm
- F M6 thread G Fastening groove
- R Receiver

Т

Υ 2.5 mm

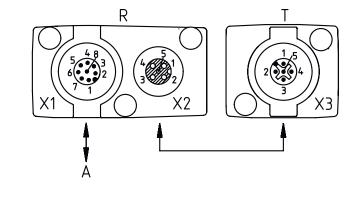
Transmitter

#### 4/8

Leuze

### **Dimensioned drawings**





A PWR / SW IN / OUT

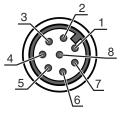
### **Electrical connection**

**Connection 1** 

Function	Configuration interface
	Signal IN
	Signal OUT
	Voltage supply
Type of connection	Connector
Thread size	M12
Туре	Male
Material	Metal
No. of pins	8 -pin
Encoding	A-coded

#### Pin Pin assignment

1	V+		
2	I/O 1		
3	GND		
4	IO-Link		
5	I/O 2		
6	OUT V		
7	OUT mA		
8	AGND		

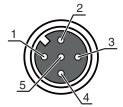


#### **Connection 2**

Function	Connection to transmitter
Type of connection	Connector
Thread size	M12
Туре	Female
Material	Metal
No. of pins	5 -pin
Encoding	A-coded

#### Pin Pin assignment

1	FE/SHIELD
2	V+
3	GND
4	RS 485 Tx+
5	RS 485 Tx-



### **Operation and display**

LED	Display	Meaning		
1	Green, continuous light	Operational readiness		
	Green, flashing	Teach / error		
	Yellow, continuous light	Light path free, with function reserve		
	Yellow, flashing	No function reserve		
	Off	Object detected		

#### Suitable transmitters

 Part no.	Designation	Article	Description
50118925	CML730i-T05- 1120.R-M12	Light curtain transmitter	Operating range: 0.1 4 m Connection: Connector, M12, Rear side, 5 -pin

#### Part number code

Part designation: CML7XXi-YZZ-AAAA.BCCCDDD-EEEFFF

CML	Operating principle Measuring light curtain
7XXi	Series           720i: 720i series           730i: 730i series
Y	Device type T: transmitter R: receiver
ZZ	Beam spacing 05: 5 mm 10: 10 mm 20: 20 mm 40: 40 mm
AAAA	Measurement field length [mm], dependent on beam spacing
В	Equipment A: Axial connector outlet R: Rear connector outlet
CCC	Interface L: IO-Link /CN: CANopen /PB: PROFIBUS /PN: PROFINET /CV: Analog current and voltage output /D3: RS 485 Modbus
DDD	Special equipment -PS: Power Setting
EEE	Electrical connection M12: M12 connector
FFF	-EX: Explosion protection
Note	
A list wi	th all available device types can be found on the Leuze website at www.leuze.com.

Leuze

#### Notes

#### Observe intended use!

This product is not a safety sensor and is not intended as personnel protection.

 $\ensuremath{^{\ensuremath{\Downarrow}}}$  The product may only be put into operation by competent persons.

 $\ensuremath{^{\ensuremath{\Downarrow}}}$  Only use the product in accordance with its intended use.

	For UL applications:
A	<ul> <li>For UL applications, use is only permitted in Class 2 circuits in accordance with the NEC (National Electric Code).</li> <li>These proximity switches shall be used with UL Listed Cable assemblies rated 30V, 0.5A min, in the field installation, or equivalent (categories: CYJV/ CYJV7 or PVVA/PVVA7)</li> </ul>

#### Accessories

#### Connection technology - Connection cables

 Part no.	Designation	Article	Description
50135128	KD S-M12-8A-P1-050	Connection cable	Connection 1: Connector, M12, Axial, Female, A-coded, 8 -pin Connector, LED: No Connection 2: Open end Shielded: Yes Cable length: 5.000 mm Sheathing material: PUR

#### Connection technology - Interconnection cables

	Part no.	Designation	Article	Description
	50129781	KDS DN-M12-5A- M12-5A-P3-050	Interconnection cable	Suitable for interface: DeviceNet, CANopen Connection 1: Connector, M12, Axial, Female, A-coded, 5 -pin Connection 2: Connector, M12, Axial, Male, A-coded, 5 -pin Shielded: Yes Cable length: 5,000 mm Sheathing material: PUR

#### Mounting technology - Mounting brackets

	Part no.	Designation	Article	Description
1	50142900	BT 700M.5-2SET	Mounting device set	Design of mounting device: Bracket mounting Fastening, at system: Through-hole mounting, T slotted hole Mounting bracket, at device: Screw type, Sliding block Type of mounting device: Rigid Material: Steel

Leuze

#### Accessories

## Leuze

### Mounting technology - Swivel mounts

	Part no.	Designation	Article	Description
ęę.	429029	BT-2RG	Mounting bracket set	Fastening, at system: Through-hole mounting Mounting bracket, at device: Clampable Type of mounting device: Turning, 360° Material: Metal, Plastic

### Configuration devices

	Part no.	Designation	Article	Description
165	50121098	SET MD12-US2-IL1.1 + Zub.	Diagnostics set	Interface: USB Connections: 2 Piece(s) Degree of protection: IP 20

#### Services

 Part no.	Designation	Article	Description
S981001	CS10-S-110	Start-up support	Details: Performed at location of customer's choosing, duration: max. 10 hours. Conditions: Devices and connection cables are already mounted, price not including travel costs and, if applicable, accommodation expenses.
S981005	CS10-T-110	Product training	Details: Location and content to be agreed upon, duration: max. 10 hours. Conditions: Price not including travel costs and, if applicable, accommodation expenses.

	Note
6	∜ A li

b A list with all available accessories can be found on the Leuze website in the Download tab of the article detailed page.