

Technical data sheet Light curtain receiver Part no.: 50119285 CML730i-R40-930.R/CV-M12



 Leuze electronic GmbH + Co. KG
 info@leuze.com • www.leuze.com
 changes

 The Sensor People
 In der Braike 1, D-73277 Owen/Germany
 Phone: +49 7021 573-0 • Fax: +49 7021 573-199
 eng • 2025-04-03

Technical data

Leuze

Basic data

| Series | 730 |
|---------------------|---------------------------------------|
| Operating principle | Throughbeam principle |
| Device type | Receiver |
| Contains | Accessories for the use of the BT-2R1 |
| Application | Detection of transparent objects |
| | Object measurement |
| | |

Special version

Special version

Diagonal-beam scanning Parallel-beam scanning

Crossed-beam scanning

Polarity reversal protection

Optical data

| Operating range | 0.3 9.5 m |
|------------------------------------|----------------------------|
| Operating range | Guaranteed operating range |
| Operating range, transparent media | 0.3 3.5 m |
| Operating range limit | 0.2 12 m |
| Operating range limit | Typical operating range |
| Measurement field length | 930 mm |
| Number of beams | 23 Piece(s) |
| Beam spacing | 40 mm |
| Measurement data | |
| Minimum object diameter | 50 mm |

Minimum object diameter

Electrical data

Protective circuit

| | | Short circuit protected |
|---|------------------------------|--|
| | | Transient protection |
| | | |
| Ρ | Performance data | |
| S | upply voltage U _B | 18 30 V, DC |
| R | esidual ripple | 0 15 %, From U _B |
| 0 | open-circuit current | 0 215 mA, The specified values refer to the entire package consisting of trans- mitter and receiver. |
| С | Dutputs | |
| Ν | lumber of analog outputs | 2 Piece(s) |
| | | |
| | Analog outputs | |
| | Туре | Analog output |
| | Current | 0 24 mA |
| | Voltage | 0 11 V |
| | | |
| | Analog output 1 | |
| | Туре | Voltage |
| | | |

Current

Analog output 2 Туре

| Inputs/outputs salastable | |
|---|------------------------------|
| Inputs/outputs selectable Output current, max. | 100 mA |
| Input resistance | 6,000 Ω |
| Number of inputs/outputs selectabl | , |
| Туре | Inputs/outputs selectable |
| Voltage type, outputs | DC |
| Switching voltage, outputs | Тур. U _в / 0 V |
| Voltage type, inputs | DC |
| Switching voltage, inputs | high: ≥6V |
| | low: ≤ 4 V |
| | |
| Input/output 1 | |
| Activation/disable delay | 1 ms |
| Time behavior | |
| | |
| Readiness delay | 450 ms |
| Cycle time | 1 ms |
| Response time per beam | 10 µs |
| Service interface | |
| Туре | IO-Link |
| туре | 10-Link |
| IO-Link | |
| Function | Configuration via software |
| | Service |
| | |
| Connection | |
| Number of connections | 2 Piece(s) |
| Plug outlet | Rear side |
| | |
| Connection 1 | |
| Function | Configuration interface |
| | Signal IN |
| | Signal OUT Voltage supply |
| Type of connection | Connector |
| Thread size | M12 |
| Туре | Male |
| Material | Metal |
| No. of pins | 8 -pin |
| Encoding | A-coded |
| 5 | |
| Connection 2 | |
| Function | Connection to transmitter |
| Type of connection | Connector |
| Thread size | M12 |
| Туре | Female |
| Material | Metal |
| No. of pins | 5 -pin |
| Encoding | A-coded |
| Mechanical data | |
| Design | Cubic |
| Dimension (W x H x L) | 29 mm x 35.4 mm x 983 mm |
| Housing material | Metal |
| Metal housing | Aluminum |
| Lens cover material | Plastic |
| Net weight | 1,200 g |
| Housing color | Silver |
| | |

info@leuze.com • www.leuze.com changes
 The Sensor People
 In der Braike 1, D-73277 Owen/Germany
 Phone: +49 7021 573-0 • Fax: +49 7021 573-199
 eng • 2025-04-03

Type of fastening

Via optional mounting device

Groove mounting

Technical data

Leuze

Operation and display

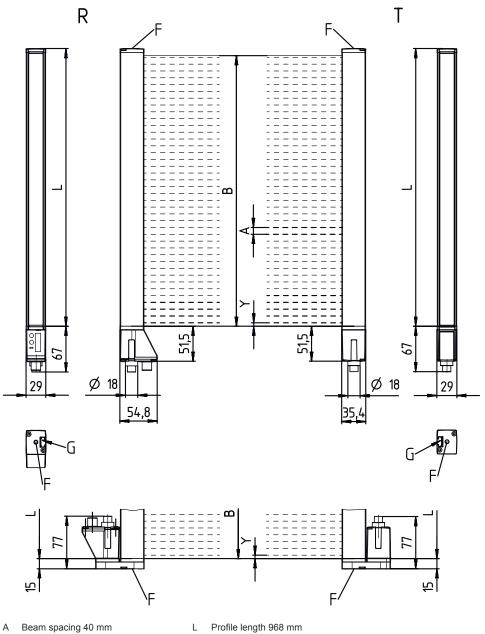
| The second second second | | | |
|--------------------------------|-------------------|--|--|
| Type of display | LED | | |
| | OLED display | | |
| Number of LEDs | 2 Piece(s) | | |
| Type of configuration | Software | | |
| | Teach-in | | |
| Operational controls | Membrane keyboard | | |
| | | | |
| Environmental data | | | |
| Ambient temperature, operation | -30 60 °C | | |
| Ambient temperature, storage | -40 70 °C | | |
| | | | |
| Certifications | | | |
| Degree of protection | IP 65 | | |
| Protection class | III | | |
| Approvals | c UL US | | |
| Standards applied | IEC 60947-5-2 | | |
| | | | |

| Classification | lassification | | n | 0 | ti | са | ifi | s | s | a | CI | |
|----------------|---------------|--|---|---|----|----|-----|---|---|---|----|--|
|----------------|---------------|--|---|---|----|----|-----|---|---|---|----|--|

| Customs tariff number | 90314990 |
|-----------------------|----------|
| ECLASS 5.1.4 | 27270910 |
| ECLASS 8.0 | 27270910 |
| ECLASS 9.0 | 27270910 |
| ECLASS 10.0 | 27270910 |
| ECLASS 11.0 | 27270910 |
| ECLASS 12.0 | 27270910 |
| ECLASS 13.0 | 27270910 |
| ECLASS 14.0 | 27270910 |
| ECLASS 15.0 | 27270910 |
| ETIM 5.0 | EC002549 |
| ETIM 6.0 | EC002549 |
| ETIM 7.0 | EC002549 |
| ETIM 8.0 | EC002549 |
| ETIM 9.0 | EC002549 |
| ETIM 10.0 | EC002549 |
| | |

Dimensioned drawings

All dimensions in millimeters



В

Fastening groove

- Measurement field length 930 mm
- F M6 thread

G

R Receiver

т

Υ 5 mm

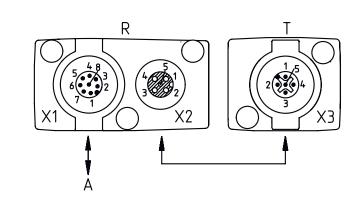
Transmitter

4/8



Dimensioned drawings





A PWR / SW IN / OUT

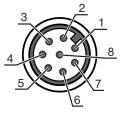
Electrical connection

Connection 1

| Function | Configuration interface |
|--------------------|-------------------------|
| | Signal IN |
| | Signal OUT |
| | Voltage supply |
| Type of connection | Connector |
| Thread size | M12 |
| Туре | Male |
| Material | Metal |
| No. of pins | 8 -pin |
| Encoding | A-coded |
| | |

Pin Pin assignment

| 1 | V+ | | |
|---|---------|--|--|
| 2 | I/O 1 | | |
| 3 | GND | | |
| 4 | IO-Link | | |
| 5 | I/O 2 | | |
| 6 | OUT V | | |
| 7 | OUT mA | | |
| 8 | AGND | | |
| | | | |

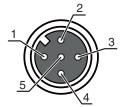


Connection 2

| Function | Connection to transmitter |
|--------------------|---------------------------|
| Type of connection | Connector |
| Thread size | M12 |
| Туре | Female |
| Material | Metal |
| No. of pins | 5 -pin |
| Encoding | A-coded |

Pin Pin assignment

| 1 | FE/SHIELD |
|---|------------|
| 2 | V+ |
| 3 | GND |
| 4 | RS 485 Tx+ |
| 5 | RS 485 Tx- |



Operation and display

| Display | Meaning |
|--------------------------|--|
| Green, continuous light | Operational readiness |
| Green, flashing | Teach / error |
| Yellow, continuous light | Light path free, with function reserve |
| Yellow, flashing | No function reserve |
| Off | Object detected |
| | Green, continuous light Green, flashing Yellow, continuous light Yellow, flashing |

Suitable transmitters

| Part no. | Designation | Article | Description |
|--------------|---------------------------|------------------------------|---|
| 50118986 | CML730i-T40-930.R- M12 | Light curtain transmitter | Operating range: 0.3 9.5 m Connection: Connector, M12, Rear side, 5 -pin |

Part number code

Part designation: CML7XXi-YZZ-AAAA.BCCCDDD-EEEFFF

| CML | Operating principle Measuring light curtain |
|-----------|---|
| 7XXi | Series 720i: 720i series 730i: 730i series |
| Y | Device type T: transmitter R: receiver |
| ZZ | Beam spacing 05: 5 mm 10: 10 mm 20: 20 mm 40: 40 mm |
| AAAA | Measurement field length [mm], dependent on beam spacing |
| В | Equipment A: Axial connector outlet R: Rear connector outlet |
| CCC | Interface L: IO-Link /CN: CANopen /PB: PROFIBUS /PN: PROFINET /CV: Analog current and voltage output /D3: RS 485 Modbus |
| DDD | Special equipment -PS: Power Setting |
| EEE | Electrical connection M12: M12 connector |
| FFF | -EX: Explosion protection |
| Note | |
| A list wi | th all available device types can be found on the Leuze website at www.leuze.com. |

Leuze

Notes



Observe intended use!

✤ This product is not a safety sensor and is not intended as personnel protection.

 $\ensuremath{^{\ensuremath{\Downarrow}}}$ The product may only be put into operation by competent persons.

 $\ensuremath{^{\ensuremath{\Downarrow}}}$ Only use the product in accordance with its intended use.

| | For UL applications: |
|---|---|
| A | For UL applications, use is only permitted in Class 2 circuits in accordance with the NEC (National Electric Code). These proximity switches shall be used with UL Listed Cable assemblies rated 30V, 0.5A min, in the field installation, or equivalent (categories: CYJV/ CYJV7 or PVVA/PVVA7) |

Accessories

Connection technology - Connection cables

| Part no. | Designation | Article | Description |
|--------------|--------------------|------------------|--|
| 50135128 | KD S-M12-8A-P1-050 | Connection cable | Connection 1: Connector, M12, Axial, Female, A-coded, 8 -pin Connector, LED: No Connection 2: Open end Shielded: Yes Cable length: 5.000 mm Sheathing material: PUR |

Connection technology - Interconnection cables

| | Part no. | Designation | Article | Description |
|--|----------|---------------------------------|-----------------------|--|
| | 50129781 | KDS DN-M12-5A- M12-5A-P3-050 | Interconnection cable | Suitable for interface: DeviceNet, CANopen Connection 1: Connector, M12, Axial, Female, A-coded, 5 -pin Connection 2: Connector, M12, Axial, Male, A-coded, 5 -pin Shielded: Yes Cable length: 5,000 mm Sheathing material: PUR |

Mounting technology - Mounting brackets

| | Part no. | Designation | Article | Description |
|---|----------|----------------|---------------------|---|
| 1 | 50142900 | BT 700M.5-2SET | Mounting device set | Design of mounting device: Bracket mounting Fastening, at system: Through-hole mounting, T slotted hole Mounting bracket, at device: Screw type, Sliding block Type of mounting device: Rigid Material: Steel |

Leuze

Accessories



Mounting technology - Swivel mounts

| | Part no. | Designation | Article | Description |
|-----|----------|-------------|----------------------|---|
| ęr. | 429029 | BT-2RG | Mounting bracket set | Fastening, at system: Through-hole mounting Mounting bracket, at device: Clampable Type of mounting device: Turning, 360° Material: Metal, Plastic |

Configuration devices

| Part no. | Designation | Article | Description |
|--------------|------------------------------|-----------------|--|
| 50121098 | SET MD12-US2-IL1.1 + Zub. | Diagnostics set | Interface: USB Connections: 2 Piece(s) Degree of protection: IP 20 |

Services

| Part no. | Designation | Article | Description |
|--------------|-------------|------------------|--|
| S981001 | CS10-S-110 | Start-up support | Details: Performed at location of customer's choosing, duration: max. 10 hours. Conditions: Devices and connection cables are already mounted, price not including travel costs and, if applicable, accommodation expenses. |
| S981005 | CS10-T-110 | Product training | Details: Location and content to be agreed upon, duration: max. 10 hours. Conditions: Price not including travel costs and, if applicable, accommodation expenses. |

| | Note |
|---|--------|
| 6 | & A li |

🗞 A list with all available accessories can be found on the Leuze website in the Download tab of the article detailed page.