


Technical data sheet Light curtain receiver Part no.: 50131694 CML730i-R05-160.A/PN-M12



 Leuze electronic GmbH + Co. KG
 info@leuze.com • www.leuze.com
 changes

 The Sensor People
 In der Braike 1, D-73277 Owen/Germany
 Phone: +49 7021 573-0 • Fax: +49 7021 573-199
 eng • 2025-04-05

Technical data

Leuze

Series	730
Operating principle	Throughbeam principle
Device type	Receiver
Contains	2x BT-NC sliding block
Application	Detection of transparent objects
	Object measurement
Special version	
Special version	Crossed-beam scanning
	Diagonal-beam scanning
	Parallel-beam scanning
Optical data	
Operating range	0.1 4.5 m
Operating range	Guaranteed operating range
Operating range, transparent media	0.1 1.75 m
Operating range limit	0.1 6 m
Operating range limit	Typical operating range
Measurement field length	160 mm
Number of beams	32 Piece(s)
Beam spacing	5 mm
Measurement data	
Minimum object diameter	10 mm
Minimum object diameter Electrical data	10 mm
Protective circuit	Polarity reversal protection
	Short circuit protected
	Transient protection
Performance data	
Supply voltage U _B	18 30 V, DC
Residual ripple	0 15 %, From U _B
Open-circuit current	0 135 mA, The specified values refer to the entire package consisting of trans mitter and receiver.
Inputs/outputs selectable	
Output current, max.	100 mA
Input resistance	6,000 Ω
Number of inputs/outputs selectable	2 Piece(s)
Туре	Inputs/outputs selectable
Voltage type, outputs	DC
Switching voltage, outpute	Typ. U _B / 0 V
Switching voltage, outputs	DC
Voltage type, inputs	
	high: ≥6V
Voltage type, inputs	high: ≥6V Iow: ≤ 4 V
Voltage type, inputs	•
Voltage type, inputs Switching voltage, inputs	•
Voltage type, inputs Switching voltage, inputs Input/output 1	low: ≤ 4 V
Voltage type, inputs Switching voltage, inputs Input/output 1 Activation/disable delay Time behavior	low: ≤ 4 V 1 ms
Voltage type, inputs Switching voltage, inputs Input/output 1 Activation/disable delay Time behavior Readiness delay	low: ≤ 4 V 1 ms 1,500 ms
Voltage type, inputs Switching voltage, inputs Input/output 1 Activation/disable delay Time behavior	low: ≤ 4 V 1 ms
Voltage type, inputs Switching voltage, inputs Input/output 1 Activation/disable delay Time behavior Readiness delay Cycle time	low: ≤ 4 V 1 ms 1,500 ms 1 ms

	PROFINET	
	Function	Process
	Conformance class	В
	Protocol	PROFINET RT
	Switch functionality	Integrated
	Transmission speed	10 Mbit/s
		100 Mbit/s
S	ervice interface	
Ту	/pe	IO-Link
	IO-Link	
	Function	Configuration via software
		Service
C	onnection	
	umber of connections	3 Piece(s)
PI	ug outlet	Axial
	Connection 4	
	Connection 1 Function	Configuration interface
		Connection to transmitter
		Signal IN
		Signal OUT
	Turns of composition	Voltage supply
	Type of connection	Connector
	Thread size	M12
	Туре	Male
	Material	Metal
	No. of pins	8 -pin
	Encoding	A-coded
	Connection 2	
	Function	BUS IN
	Type of connection	Connector
	Thread size	M12
	Туре	Female
	Material	Metal
	No. of pins	4 -pin
	Encoding	D-coded
	Encouning	D-coded
	Connection 3	
	Function	BUS OUT
	Type of connection	Connector
	Thread size	M12
	Туре	Female
	Material	Metal
	No. of pins	4 -pin
	Encoding	D-coded
м	echanical data	
_		Cubic
	esign	29 mm x 35.4 mm x 235 mm
	imension (W x H x L)	
H	ousing material	Metal
	etal housing	Aluminum
	ens cover material	Plastic
Le		
Le Ne	et weight	350 g
Le Ne He	ousing color	Silver
Le Ne Ho	-	-

Technical data

Leuze

Operation and display

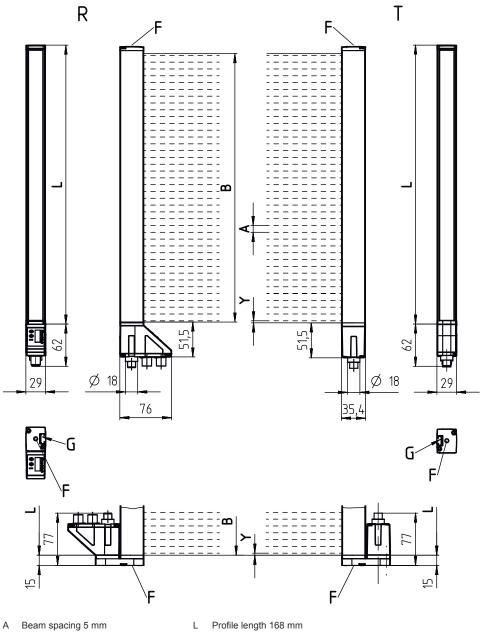
Type of display	LED			
	OLED display			
Number of LEDs	4 Piece(s)			
Type of configuration	Software			
	Teach-in			
Operational controls	Membrane keyboard			
Environmental data				
Ambient temperature, operation	-30 60 °C			
Ambient temperature, storage	-40 70 °C			
Certifications				
Degree of protection	IP 65			
Protection class	Ш			
r rotection class				
Approvals	c UL US			
	c UL US IEC 60947-5-2			

Classification	
----------------	--

Customs tariff number	90314990
ECLASS 5.1.4	27270910
ECLASS 8.0	27270910
ECLASS 9.0	27270910
ECLASS 10.0	27270910
ECLASS 11.0	27270910
ECLASS 12.0	27270910
ECLASS 13.0	27270910
ECLASS 14.0	27270910
ECLASS 15.0	27270910
ETIM 5.0	EC002549
ETIM 6.0	EC002549
ETIM 7.0	EC002549
ETIM 8.0	EC002549
ETIM 9.0	EC002549
ETIM 10.0	EC002549

Dimensioned drawings

All dimensions in millimeters



- В Measurement field length 160 mm
- Transmitter Т
- R
- M6 thread G Fastening groove

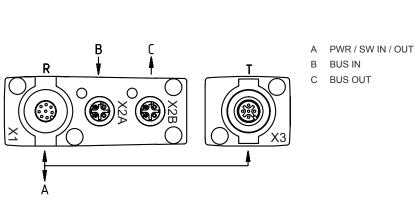
F

Receiver 2.5 mm Υ

We reserve the right to make technical Leuze electronic GmbH + Co. KG info@leuze.com • www.leuze.com changes
 The Sensor People
 In der Braike 1, D-73277 Owen/Germany
 Phone: +49 7021 573-0 • Fax: +49 7021 573-199
 eng • 2025-04-05

Leuze

Dimensioned drawings



Electrical connection Connection 1

Connection 1	X1	
Function	Configuration interface	
	Connection to transmitter	
	Signal IN	
	Signal OUT	
	Voltage supply	
Type of connection	Connector	
Thread size	M12	
Туре	Male	
Material	Metal	
No. of pins	8 -pin	
Encoding	A-coded	

٧ı

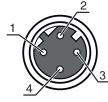
Pin assignment Pin

1	V+
2	I/O 1
3	GND
4	IO-Link
5	I/O 2
6	RS 485 Tx+
7	RS 485 Tx+
8	FE/SHIELD

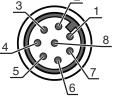
Connection 2 X2A Function BUS IN Type of connection Connector Thread size M12 Female Туре Material Metal No. of pins 4 -pin Encoding D-coded

Pin Pin assignment

1	TD0+
2	RD0+
3	TD0-
4	RD0-







Electrical connection

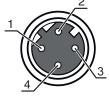
Leuze

Connection 3

Function	BUS OUT
Type of connection	Connector
Thread size	M12
Туре	Female
Material	Metal
No. of pins	4 -pin
Encoding	D-coded

X2B

Pin	Pin assignment
1	TD0+
2	RD0+
3	TD0-
4	RD0-



Operation and display

LED	Display	Meaning
1	Green, continuous light	Operational readiness
	Green, flashing	Teach / error
2	Yellow, continuous light	Light path free, with function reserve
	Yellow, flashing	No function reserve
	Off	Object detected
3	Green, continuous light (at the X2A / X2B connector)	Link
4	Yellow, continuous light (at the X2A / X2B connector)	Activity

Suitable transmitters

 Part no.	Designation	Article	Description
50118577	CML730i-T05-160.A- M12	Light curtain transmitter	Operating range: 0.1 4 m Connection: Connector, M12, Axial, 5 -pin

Part number code

Part designation: CML7XXi-YZZ-AAAA.BCCCDDD-EEEFFF

Operating principle Measuring light curtain
Series 720i: 720i series 730i: 730i series
Device type T: transmitter R: receiver
Beam spacing 05: 5 mm 10: 10 mm 20: 20 mm 40: 40 mm
Measurement field length [mm], dependent on beam spacing
Equipment A: Axial connector outlet R: Rear connector outlet

Part number code



CCC	Interface L: IO-Link /CN: CANopen /PB: PROFIBUS /PN: PROFINET /CV: Analog current and voltage output
	/D3: RS 485 Modbus
DDD	Special equipment -PS: Power Setting
EEE	Electrical connection M12: M12 connector
FFF	-EX: Explosion protection
No	ote
6	A list with all available device types can be found on the Leuze website at www.leuze.com.

Notes

Observe intended use!					
 This product is not a safety sensor and is not intended as personnel protection. The product may only be put into operation by competent persons. Only use the product in accordance with its intended use. 					

For UL applications:

✤ For UL applications, use is only permitted in Class 2 circuits in accordance with the NEC (National Electric Code).

These proximity switches shall be used with UL Listed Cable assemblies rated 30V, 0.5A min, in the field installation, or equivalent (categories: CYJV/ CYJV7 or PVVA/PVVA7)

Accessories

Connection technology - Connection cables

 Part no.	Designation	Article	Description
50132079	KD U-M12-5A-V1- 050	Connection cable	Connection 1: Connector, M12, Axial, Female, A-coded, 5 -pin Connector, LED: No Connection 2: Open end Shielded: No Cable length: 5.000 mm Sheathing material: PVC
50135074	KS ET-M12-4A-P7- 050	Connection cable	Suitable for interface: Ethernet Connection 1: Connector, M12, Axial, Male, D-coded, 4 -pin Connector, LED: No Connection 2: Open end Shielded: Yes Cable length: 5.000 mm Sheathing material: PUR

Accessories

Leuze

Connection technology - Interconnection cables

	Part no.	Designation	Article	Description
	50135081	KSS ET-M12-4A- RJ45-A-P7-050	Interconnection cable	Suitable for interface: Ethernet Connection 1: Connector, M12, Axial, Male, D-coded, 4 -pin Connection 2: RJ45 Shielded: Yes Cable length: 5,000 mm Sheathing material: PUR

Connection technology - Y distribution cables

	Part no.	Designation	Article	Description
	50118183	K-Y1 M12A-5m- M12A-S-PUR	Interconnection cable	Connection 1: Connector, M12, Axial, Female, A-coded, 5 -pin Connection 2: Connector, M12, Axial, Male, A-coded, 5 -pin Connection 3: Connector, M12, Axial, Female, A-coded, 8 -pin Shielded: Yes Cable length fork 1: 5,000 mm Cable length fork 2: 150 mm Sheathing material: PUR

Mounting technology - Mounting brackets

 Part no.	Designation	Article	Description
 50142900	BT 700M.5-2SET	Mounting device set	Design of mounting device: Bracket mounting Fastening, at system: Through-hole mounting, T slotted hole Mounting bracket, at device: Screw type, Sliding block Type of mounting device: Rigid Material: Steel

Configuration devices

	Part no.	Designation	Article	Description
165	50121098	SET MD12-US2-IL1.1 + Zub.	Diagnostics set	Interface: USB Connections: 2 Piece(s) Degree of protection: IP 20

Services

	Part no.	Designation	Article	Description
с. С	S981001	CS10-S-110	Start-up support	Details: Performed at location of customer's choosing, duration: max. 10 hours. Conditions: Devices and connection cables are already mounted, price not including travel costs and, if applicable, accommodation expenses.
	S981005	CS10-T-110	Product training	Details: Location and content to be agreed upon, duration: max. 10 hours. Conditions: Price not including travel costs and, if applicable, accommodation expenses.

Accessories





♦ A list with all available accessories can be found on the Leuze website in the Download tab of the article detailed page.