


Technical data sheet Safety light curtain receiver

Part no.: 68017406

MLC510R40-600H/A



Contents

- Technical data
- Dimensioned drawings
- Electrical connection
- Operation and display
- Suitable transmitters
- Part number code
- Notes
- Accessories



















Technical data



Basic data

Series	MLC 500
Device type	Receiver
Cascading	Host
Contains	2x BT-NC sliding block
Application	Access guarding
	Danger zone guarding
	Hand protection

Characteristic parameters

Туре	4, IEC/EN 61496
SIL	3, IEC 61508
SILCL	3, IEC/EN 62061
Performance Level (PL)	e, EN ISO 13849-1
PFH _D	7.73E-09 per hour
Mission time T _M	20 years, EN ISO 13849-1
Category	4, EN ISO 13849

Protective field data

Resolution	40 mm
Protective field height	600 mm

Optical data

Number of beams	24 Piece(s)
Synchronization	Optical between transmitter and receiver

Electrical data

Protective circuit	Overvoltage protection
	Short circuit protected

Performance data

Supply voltage U _B	26.5 31.6 V
Current consumption from AS-i	150 mA

Time behavior

Response time	7 ms, plus response times of the Middle Guest/Guest devices
Restart delay time	100 ms

Interface

T	ype	AS-Interface Safety at Work
	AS-i	
	Function	Process
	AS-i profile	S-0.B.F
	Slave address	131 programmable, default=0
	Cycle time acc. to AS-i specifications	Max. 5 ms ms

Connection

Number of connections

Connection 1	
Function	Machine interface
Type of connection	Connector
Thread size	M12
Material	Metal
No. of pins	5 -pin

2 Piece(s)

Connection 2	Co	nn	ec	tio	n	2	
--------------	----	----	----	-----	---	---	--

Function	Cascade, Guest Out	
	Cascade, Middle Guest Out	
Type of connection	Cable with connector	
Cable length	330 mm	
Sheathing material	PUR	
Thread size	M12	
Material	Plastic	
No. of pins	8 -pin	

Cable properties

Permissible conductor cross section, type.	0.25 mm ²
Length of connection cable, max.	100 m
Permissible cable resistance to load, max.	200 Ω

Mechanical data

Dimension (W x H x L)	29 mm x 666 mm x 53 mm
Housing material	Metal
Metal housing	Aluminum
Lens cover material	Plastic / PMMA
Material of end caps	Diecast zinc
Net weight	825 g
Housing color	Yellow, RAL 1021
Type of fastening	Groove mounting
	Mounting brackets
	Swivel mount

Operation and display

Type of display	LED
Number of LEDs	2 Piece(s)

Environmental data

Ambient temperature, operation	0 55 °C
Ambient temperature, storage	-30 70 °C
Relative humidity (non-condensing)	0 95 %

Certifications

Degree of protection	IP 65	
Protection class	III	
Approvals	c TÜV NRTL US	
	c UL US	
	TÜV Süd	
Vibration resistance	50 m/s ²	
Shock resistance	100 m/s²	
US patents	US 6.418.546 B	

Technical data

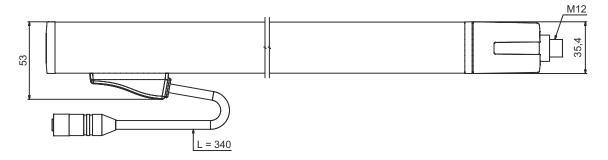


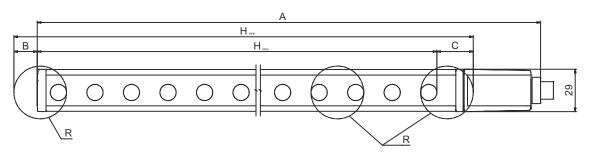
Customs tariff number	85365019	
ECLASS 5.1.4	27272704	
ECLASS 8.0	27272704	
ECLASS 9.0	27272704	
ECLASS 10.0	27272704	
ECLASS 11.0	27272704	
ECLASS 12.0	27272704	
ECLASS 13.0	27272704	
ECLASS 14.0	27272704	
ECLASS 15.0	27272704	
ETIM 5.0	EC002549	
ETIM 6.0	EC002549	
ETIM 7.0	EC002549	
ETIM 8.0	EC002549	
ETIM 9.0	EC002549	
ETIM 10.0	EC002549	

Dimensioned drawings

All dimensions in millimeters

Calculation of the effective protective field height $H_{PFE} = H_{PFN} + B + C$





 H_{PFE} Effective protective field height = 640 mm

H_{PFN} Nominal protective field height = 600 mm

Total height = 666 mm

25 mm

- Effective protective field height H_{PFE} goes beyond the dimensions of the optics area to the outer borders of the circles labeled with R.

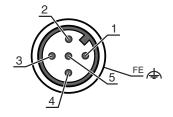
Electrical connection



Connection 1

Function	Machine interface
Type of connection	Connector
Thread size	M12
Туре	Male
Material	Metal
No. of pins	5 -pin
Encoding	A-coded

Pin	Pin assignment					
1	AS-i+					
2	n.c.					
3	AS-i-					
4	n.c.					
5	n.c.					



Connection 2

Function	Cascade, Guest Out			
	Cascade, Middle Guest Out			
Type of connection	Cable with connector			
Cable length	330 mm			
Sheathing material	PUR			
Cable color	Black			
Wire cross section	0.14 mm²			
Type of stranding	Pair stranding (twisted pair)			
Thread size	M12			
Туре	Female			
Material	Plastic			
No. of pins	8 -pin			
Encoding	A-coded			

Operation and display

LED	Display	Meaning		
1	Off	Device switched off		
	Red, continuous light	Protective field interrupted		
	Red, flashing, 1 Hz	External error		
	Red, flashing, 10 Hz	Internal error		
	Green, flashing, 1 Hz	Protective field free, weak signal		
Green, continuous light		Protective field free		
2	Off	No voltage		
	On	OSSD off, transmission channel C2		
	Green, continuous light	AS-i slave communicating with AS-i master		
	Red, continuous light	AS-i slave not communicating with AS-i master		
	Yellow, flashing	AS-i slave has invalid address 0		
	Red, flashing	AS-i slave device error or AS-i connection defective		
	Red/green, flashing alternately	Periphery error		

Suitable transmitters



Part no	. Designation	Article	Description
6801640	6 MLC500T40-600H/A	Safety light curtain transmitter	Resolution: 40 mm Protective field height: 600 mm Operating range: 0 20 m Interface: AS-Interface Safety at Work Connection: Connector, M12, Metal, 5 -pin

Part number code

•	MLCxyy-za-hhhhei-ooo
MLC	Safety light curtain
х	Series 3: MLC 300 5: MLC 500
уу	Function classes 00: transmitter 01: transmitter (AIDA) 02: transmitter with test input 10: basic receiver - automatic restart 11: basic receiver - automatic restart (AIDA) 20: standard receiver - EDM/RES selectable 30: Extended receiver blanking/muting or gating 35: Extended receiver – Gating
z	Device type T: transmitter R: receiver
a	Resolution 14: 14 mm 20: 20 mm 30: 30 mm 40: 40 mm 90: 90 mm
hhhh	Protective field height 150 3000: from 150 mm to 3000 mm
е	Host/Guest (optional) H: Host MG: Middle Guest G: Guest
i	Interface (optional) /A: AS-i
000	Option //: high Vibration-proof EX2: explosion protection (zones 2 + 22) SPG: Smart Process Gating SPG RR: Smart Process Gating — Reduced resolution

Note



🖔 A list with all available device types can be found on the Leuze website at www.leuze.com.

Notes



Observe intended use!



\$ Only use the product in accordance with its intended use.

Accessories



Connection technology - Interconnection cables

	Part no.	Designation	Article	Description
	429278	CB-M12-2000E-8TP	Interconnection cable	Connection 1: Connector, M12, Axial, Female, A-coded, 8 -pin Connection 2: Connector, M12, Axial, Male, A-coded, 8 -pin Shielded: Yes Cable length: 2,000 mm Sheathing material: PUR

Mounting technology - Swivel mounts

	Part no.	Designation	Article	Description
Paga	429393	BT-2HF	Mounting bracket set	Fastening, at system: Through-hole mounting Mounting bracket, at device: Clampable Type of mounting device: Turning, 360° Material: Metal, Plastic

Services

Part no.	Designation	Article	Description
S981050	CS40-I-140	Safety inspection	Details: Checking of a safety light barrier application in accordance with current standards and guidelines. Inclusion of the device and machine data in a database, production of a test log per application. Conditions: It must be possible to stop the machine, support provided by customer's employees and access to the machine for Leuze employees must be ensured.
S981046	CS40-S-140	Start-up support	Details: For safety devices including stopping time measurement and initial inspection. Conditions: Devices and connection cables are already mounted, price not including travel costs and, if applicable, accommodation expenses.

N	ot	0



🖔 A list with all available accessories can be found on the Leuze website in the Download tab of the article detailed page.

The Sensor People In der Braike 1, D-73277 Owen/Germany Phone: +49 7021 573-0 • Fax: +49 7021 573-199 eng • 2025-02-17