

Technical data sheet Safety sensor set

Part no.: 68602120

MLC520-S-24-1200



Contents

- Technical data
- Dimensioned drawings
- Electrical connection
- Part number code
- Accessories









Technical data



Basic data

| Series | MLC 520S |
|-------------|---------------------------------|
| Device type | Set (transmitter and receiver) |
| Contains | 4x BT-MLC-S-O mounting brackets |
| | 6x BT-MLC-S-C mounting brackets |
| Application | Hand protection |
| | |

Functions

| Functions | Automatic start/restart |
|-----------|-------------------------------|
| | Contactor monitoring (EDM) |
| | Start/restart interlock (RES) |

Characteristic parameters

| Туре | 4, IEC/EN 61496 |
|-----------------------------|--------------------------|
| SIL | 3, IEC 61508 |
| SILCL | 3, IEC/EN 62061 |
| Performance Level (PL) | e, EN ISO 13849-1 |
| PFH _D | 2,64E-09 per hour |
| Mission time T _M | 20 years, EN ISO 13849-1 |
| Category | 4, EN ISO 13849 |

Protective field data

| Resolution | 24 mm |
|-------------------------|----------|
| Protective field height | 1,200 mm |
| Operating range | 0.2 6 m |

Optical data

| Number of beams | 64 Piece(s) |
|--------------------------|---|
| Synchronization | Optical between transmitter and receiver |
| Light source | LED, Infrared |
| Wavelength | 850 nm |
| Transmitted-signal shape | Pulsed |
| LED risk group | Exempt group (in acc. with EN 62471:2008) |
| | |

Electrical data

| Protective circuit | Overvoltage protection |
|--------------------|-------------------------|
| | Short circuit protected |

Performance data

| Supply voltage U _B | 24 V, DC, -20 20 % |
|-------------------------------|--------------------|
|-------------------------------|--------------------|

Outputs

Number of safety-related switching 2 Piece(s) outputs (OSSDs)

Safety-related switching outputs

| Safety-related switching output OSSD |
|--------------------------------------|
| 18 V |
| 2.5 V |
| 22.5 V |
| DC |
| 2,000 μΗ |
| 1 μF |
| 200 mA |
| 2 mA |
| |

Safety-related switching output 1

| Assignment | Receiver device connection, pin 2 |
|-------------------|-----------------------------------|
| Switching element | Transistor, PNP |

Safety-related switching output 2

| Assignment | Receiver device connection, pin 4 |
|-------------------|-----------------------------------|
| Switching element | Transistor PNP |

Time behavior

Response time 13 ms

Connection

Number of connections

| Connection 1 | |
|--------------------|-------------------------------|
| Function | Transmitter device connection |
| Type of connection | Cable with connector |
| Cable length | 160 mm |
| Sheathing material | PUR |
| Thread size | M12 |

Plastic

5 -pin

2 Piece(s)

Connection 2

Material

No. of pins

| Connection 2 | |
|--------------------|----------------------------|
| Function | Receiver device connection |
| Type of connection | Cable with connector |
| Cable length | 160 mm |
| Sheathing material | PUR |
| Thread size | M12 |
| Material | Plastic |
| No. of pins | 5 -pin |
| | |

Mechanical data

| Dimension (W x H x L) | 15.4 mm x 1,200 mm x 32.6 mm | |
|-----------------------|------------------------------|--|
| Housing material | Metal | |
| Metal housing | Aluminum | |
| Lens cover material | Plastic / PMMA | |
| Material of end caps | Plastic | |
| Net weight | 6,050 g | |
| Housing color | Yellow, RAL 1021 | |
| Type of fastening | C-shaped mounting bracket | |
| | L-shaped mounting bracket | |
| | O-shaped mounting bracket | |

Environmental data

| Ambient temperature, operation | -10 55 °C |
|------------------------------------|-----------|
| Ambient temperature, storage | -30 70 °C |
| Relative humidity (non-condensing) | 15 95 % |

Certifications

| Degree of protection | IP 65 |
|----------------------|----------------|
| Protection class | III |
| Approvals | TÜV Süd |
| Vibration resistance | 50 m/s² |
| Shock resistance | 98.1 m/s² |
| US patents | US 6,418,546 B |

We reserve the right to make technical

2/5

Technical data

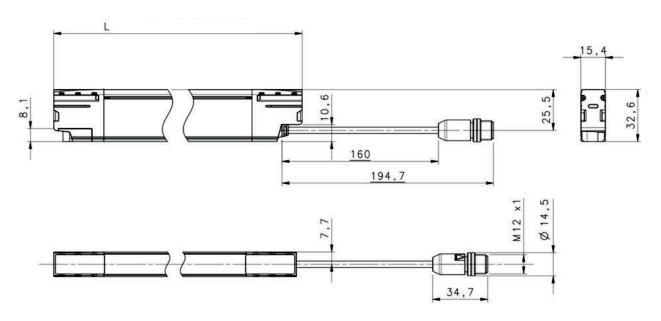


| Customs tariff number | 85365019 |
|-----------------------|----------|
| ECLASS 5.1.4 | 27272704 |
| ECLASS 8.0 | 27272704 |
| ECLASS 9.0 | 27272704 |
| ECLASS 10.0 | 27272704 |
| ECLASS 11.0 | 27272704 |
| ECLASS 12.0 | 27272704 |
| ECLASS 13.0 | 27272704 |
| ECLASS 14.0 | 27272704 |
| ECLASS 15.0 | 27272704 |
| ETIM 5.0 | EC002549 |
| ETIM 6.0 | EC002549 |
| ETIM 7.0 | EC002549 |
| ETIM 8.0 | EC002549 |
| ETIM 9.0 | EC002549 |
| ETIM 10.0 | EC002549 |

Dimensioned drawings

All dimensions in millimeters

Dimensions of transmitter and receiver



Length/protective field height

Electrical connection

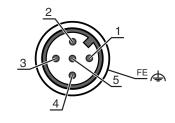
| Connection 1 | Transmitter |
|--------------------|-------------------------------|
| Function | Transmitter device connection |
| Type of connection | Cable with connector |
| Cable length | 160 mm |
| Sheathing material | PUR |
| Cable color | Black |

Electrical connection



| Connection 1 | Transmitter |
|-------------------|-------------|
| Thread size | M12 |
| Туре | Male |
| Material | Plastic |
| No. of pins | 5 -pin |
| Encoding | A-coded |
| Connector housing | FE/SHIELD |

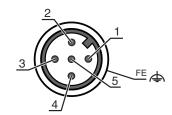
| Pin | Pin assignment | Conductor color |
|-----|-------------------|-----------------|
| 1 | +24 V DC | Brown |
| 2 | RESTART SELECTION | White |
| 3 | 0 V | Blue |
| 4 | n.c. | Black |
| 5 | RESTART SELECTION | Gray |



| Connection 2 | Receive |
|--------------|---------|
| | |

| Function | Receiver device connection |
|--------------------|----------------------------|
| Type of connection | Cable with connector |
| Cable length | 160 mm |
| Sheathing material | PUR |
| Cable color | Black |
| Thread size | M12 |
| Туре | Male |
| Material | Plastic |
| No. of pins | 5 -pin |
| Encoding | A-coded |
| Connector housing | FE/SHIELD |

| Pin | Pin assignment | Conductor color |
|-----|-------------------|-----------------|
| 1 | EDM | Brown |
| 2 | OSSD1 | White |
| 3 | 0 V | Blue |
| 4 | OSSD2 | Black |
| 5 | EDM FBK/SELECTION | Gray |



Part number code

Part designation: MLCxxx-ooo-aa-hhhh

| MLC | Safety light curtain | | | | |
|------|--|--|--|--|--|
| ххх | Series 520: MLC 520S | | | | |
| aa | Resolution 14: 14 mm 24: 24 mm | | | | |
| hhhh | Protective field height 150 1200: from 150 mm to 1200 mm | | | | |
| 000 | Option S: Slimline version | | | | |

info@leuze.com • www.leuze.com





 $\ ^{\mbox{\tiny $\mbox{$^{$}$}$}}\ \mbox{A list with all available device types can be found on the Leuze website at www.leuze.com.}$

Accessories



Connection technology - Connection cables

| Part no. | Designation | Article | Description |
|----------|------------------------|------------------|---|
| 50133841 | KD U-M12-5A-P1- 050 | Connection cable | Connection 1: Connector, M12, Axial, Female, A-coded, 5 -pin Connector, LED: No Connection 2: Open end Shielded: No Cable length: 5.000 mm Sheathing material: PUR |

Services

| Part no. | Designation | Article | Description |
|----------|-------------|-------------------|--|
| S981050 | CS40-I-140 | Safety inspection | Details: Checking of a safety light barrier application in accordance with current standards and guidelines. Inclusion of the device and machine data in a database, production of a test log per application. Conditions: It must be possible to stop the machine, support provided by customer's employees and access to the machine for Leuze employees must be ensured. |
| S981046 | CS40-S-140 | Start-up support | Details: For safety devices including stopping time measurement and initial inspection. Conditions: Devices and connection cables are already mounted, price not including travel costs and, if applicable, accommodation expenses. |

Note



🔖 A list with all available accessories can be found on the Leuze website in the Download tab of the article detailed page.